

HIGHEST QUALITY
LOWEST PRICES

WHOLESALE & TRADE ONLY



## Advantages of Glass Outlet



#### Wholesale & trade only supplier

Our focus is providing complete solutions to the trade only. This clear focus allows us to provide the best customer service & quality products to the trade.



#### High quality products

We pride ourselves on attention to detail in all aspects of sourcing and supplying products. We look domestically and worldwide for factories with the skills and equipment capable of manufacturing the highest quality product at a competitive price. Our quality control team regularly visit our factories to ensure our high standards are always being met.



#### Lowest price guarantee

Having regard to the costs of sophisticated sourcing, quality control management, operating distribution facilities & providing the best customer service, we pass on the lowest prices possible. We believe that complimentary business can only be achieved when we operate under this discipline.



#### One stop shop

To save you time, we aim to provide complete systems at one purchase destination with the best price. Being a one stop shop also enables us to control the quality of the whole system. We consistently update catalogues and online capabilities to improve customer experiences.



#### Delivery to your door

With multiple distribution centres across the country with products in stock & dedicated delivery trucks, we aim to provide fast delivery every time. As well as utilising our own trucks, we've developed strong relationships with key transport providers across Australia so we can deliver even when the job is not so close to home.



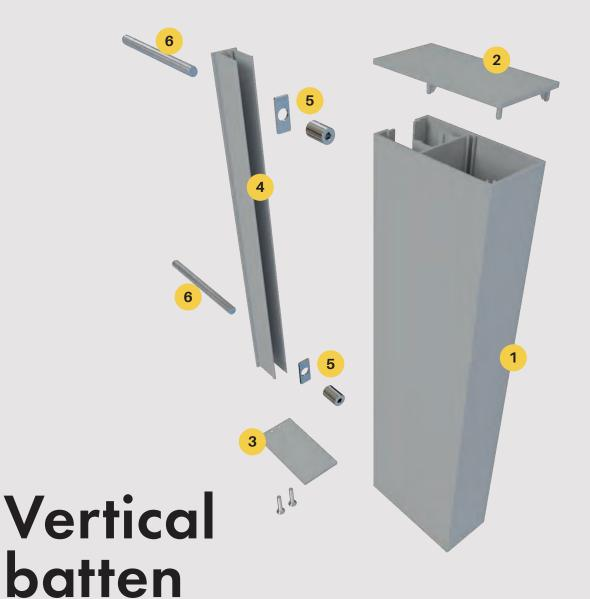
#### Easy installation

We design products with installation considerations in mind to ensure they are as easy to install as possible to save you time on site. Many products offered have handy installation advantages built in.









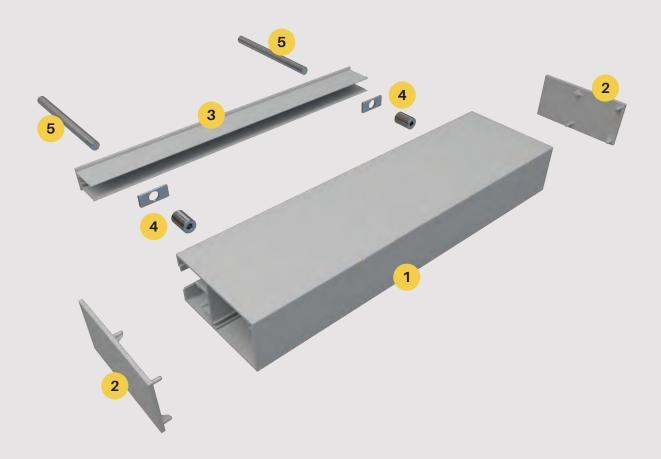
set-up

- Aluminium batten front
  Snaps onto back clip no welding required
- Aluminium press-in flat top cap
  Lugs in top cap press into extrusion screw flutes
  for secure fit
- Aluminium screw-on flat bottom plate
  Countersunk screws fix plate into back clip
  screw flutes provides strong batten base
- Aluminium back clip
  Back clip fixes to substrate. Patented no-weld
  system allows batten front to snap on
- M10 threaded barrel fixing

  Hex head fixing designed for easy internal fitting into back clip. For timber fixing, consider standard pan head screws with no requirement for barrel fixings
- M10 threaded rod
  Threaded rod used for concrete chemical anchor fixing. For timber, consider M10 lag screws or standard pan heads







Horizontal batten set-up

Battens are versatile and can be installed vertically, horizontally or on an angle depending on design requirements

- Aluminium batten front
  Snaps onto back clip no welding required
- Aluminium press-in flat top cap
  Press-in flat cap may be used both sides in a
  horizontal fixing application. No requirement
  for screwing on end plates as there is in
  vertical installations
- Aluminium back clip
  Back clip fixes to substrate. Patented no-weld
  system allows batten front to snap on
- M10 threaded barrel fixing


  Hex head fixing designed for easy internal fitting into back clip. For timber fixing, consider standard pan head screws with no requirement for barrel fixings
- M10 threaded rod
  Threaded rod used for concrete chemical anchor fixing. For timber, consider M10 lag screws or standard pan heads





#### **ECO FRIENDLY**

Battens have commonly been made from harvested timber which must be repeatedly painted. Xpress battens are made from aluminium - the most abundant metal in the Earth's crust and third most abundant element (after oxygen and silicon). There are no ongoing painting issues with powder coated aluminium battens.





#### **WEATHER & INSECT PROOF**

Aluminium is impervious to insects and termites plus the non-porous surface is naturally resistant to fungi, mould and mildew. It is also unaffected by exposure to sunlight and water making it ideal for batten/screening solutions.



#### LIGHT WEIGHT

Aluminium weighs approximately one third of a piece of steel that is the same size and shape. Xpress battens are made by extruding aluminium which allows for optimisation of shape to maximise strength and reduce weight.



#### COLOUR STABILITY

Powder coating aluminum provides outstanding long term colour fastness and stability. Xpress battens are powder coated In Australia with genuine Interpon powder for industry leading quality. Imaged aluminium to provide the timber finish effect is also undertaken in Australia.



#### **RUST PROOF**

Aluminium does not rust. With a powder coated or imaged finish, Xpress battens may be enjoyed for the long term with minimal maintenance and no worry of rusting.





Xpress battens are a patented system featuring non-weld assembly able to be installed in a number of different configurations. Batten style screening is increasingly popular for residential and commercial applications, providing architecturally pleasing aesthetics as well as functional screening solutions. Battens may be installed directly to walls, posts, the underside of roofs or they may be installed as a fence with the aid of horizontal rails.

Xpress battens have been designed with ease of install in mind as well as cost minimisation. The range is designed, patented, extruded and finished in Australia.

This patented system employs a sturdy back clip which affixes to the substrate with the front batten effortlessly snapping on. Top caps and bottom plates finish the installation hiding fixings for a visually stunning finish.

A key feature of Xpress battens is the ability to select from a range of batten profiles to suit the desired look. Whether it be a slimline visual of a 65x17mm batten, the substantial 150x50mm batten or something in between, the Xpress batten range is able to cater for it.

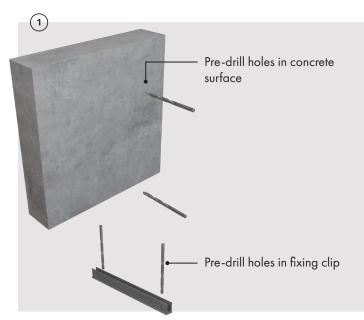
Xpress battens are stocked at 6100mm long in a range of pre-finished popular powder coat colours as well as imaged Western Red Cedar and mill finish. Long lengths may be easily cut to required size and assembled due to the no-weld assembly method. In addition to long length supply, Glass Outlet offers a complete cut to size solution. Simply advise the required batten style and sizes and we will cut to size (including supply of accessories). Cut to size battens are flat packed for safe transport, whether locally or nationally, and can be easily assembled on site.


Project orders can also be supplied by Glass Outlet. Custom power coat colours from the Interpon or Dulux range of powders provide a huge selection of possible colour finishes. Woodgrain textured imaged aluminium can also be arranged from a large selection of finishes to achieve the timber look.

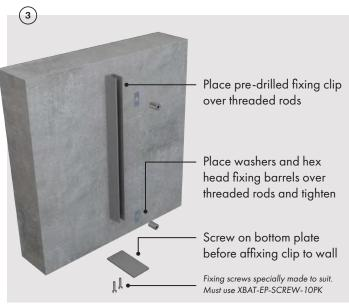





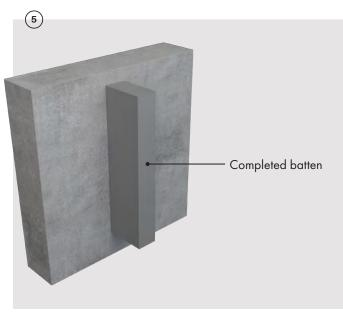
## Concrete installation —













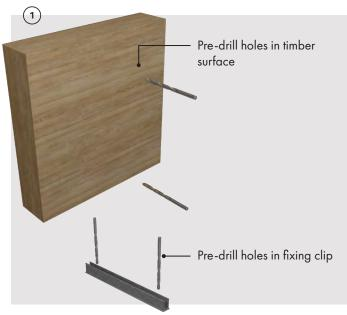
#### IMPORTANT

Supporting substrate and fixings: Be sure to correctly assess the substrate to which the Xpress Battens are being installed. It is recommended to seek advice from an independent certified Engineer when considering the fixing type and quantity.

Two-part Batten system:
The securing detail on
each site specific project
will vary. Additional
mechanical or adhesive
(or both) fixing of batten to
clip should be considered
in high wind areas and
installations at height.



## Timber installation —







Screw fixing clip to timber surface with appropriate screws.


Alternative method: Pre-screw M10 timber lag screws into timber surface and install as per step (3) of 'concrete fixing' using fixing barrels (18mm of exposed thread is required) M10 lag screws cannot be used with 65x17mm battens.

Screw on bottom plate before affixing clip to wall

Fixing screws specially made to suit. Must use XBAT-EP-SCREW-10PK



Snap on batten front to back fixing clip. When batten front is affixing to back fixing clip, press in flat top cap





#### IMPORTANT

Supporting substrate and fixings: Be sure to correctly assess the substrate to which the Xpress Battens are being installed. It is recommended to seek advice from an independent certified Engineer when considering the fixing type and quantity.

Two-part Batten system:
The securing detail on
each site specific project
will vary. Additional
mechanical or adhesive
(or both) fixing of batten to
clip should be considered
in high wind areas and
installations at height.







BLACK SATIN GN150A 65×17MM ONLY

MONUMENT MATT GL229A

WOODLAND GREY MATT GL205A

PEARL WHITE
GLOSS
GA078A



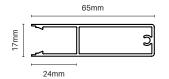
#### BATTEN EXTRUSIONS



#### 65mm x 17mm batten

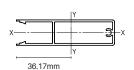
Order Code: XBAT-6100-065X017

#### MATES WITH XBAT-6100-FIX



#### TECH SPECS

- PP 164 / AP 213
- Alloy 6063-T6
- lxx = 11.56 x 10E3 mmE4
- lyy = 93.66 x 10E3 mmE4
- 1x Ø3.2mm screw flute



BLACK GN150A

MONUMENT GL229A

WOODLAND GREY

WHITE GA078A



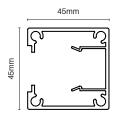




#### 45mm x 45mm batten

Order Code: XBAT-6100-045X045

#### MATES WITH XBAT-6100-CLIP



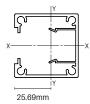
MONUMENT GL229A

WOODLAND GREY

GA078A

TECH SPECS

- PP 180 / AP 425
- Alloy 6060-T5
- lxx = 129.73 x 10E3 mmE4
- lyy = 110.54 x 10E3 mmE4
- 4x Ø5mm screw flutes



WHITE



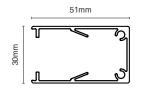




#### 51 mm x 30mm batten

Order Code: XBAT-6100-051X030

#### MATES WITH XBAT-6100-CLIP

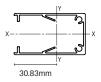


MONUMENT

WOODLAND G L 2 0 5 A

#### TECH SPECS

- PP 163 / AP 330
- Alloy 6060-T5
- lxx = 43.56 x 10E3 mmE4
- lyy = 80.06 x 10E3 mmE4
- 2x Ø3.7mm screw flutes



WHITE

GA078A







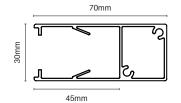
#### BATTEN EXTRUSIONS



#### 70mm x 30mm batten

Order Code: XBAT-6100-070X030

#### MATES WITH XBAT-6100-CLIP

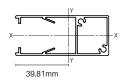


MONUMENT GL229A

WOODLAND GREY G L 2 0 5 A

#### TECH SPECS

- PP 200 / AP 338
- Alloy 6060-T5
- lxx = 56.72 x 10E3 mmE4
- lyy = 169.62 x 10E3 mmE4
- 2x Ø3.7mm screw flutes



WHITE

GA078A



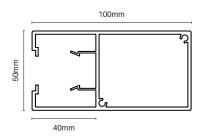




#### 100mm x 50mm batten

Order Code: XBAT-6100-100X050

#### MATES WITH XBAT-6100-CLIP

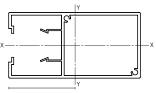


MONUMENT GL229A

WOODLAND GREY

#### TECH SPECS

- PP 300 / AP 508
- Alloy 6060-T5
- lxx = 295.13 x 10E3 mmE4
- lyy = 747.31 x 10E3 mmE4
- 2x Ø3.7mm screw flutes



50.43mm

WHITE GA078A

WESTERN RED CEDAR





#### 150mm x 50mm batten

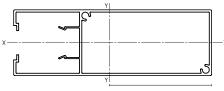
Order Code: XBAT-6100-150X050

#### MATES WITH XBAT-6100-CLIP

50mm

#### TECH SPECS

- PP 400 / AP 608
- Alloy 6060-T5
- lxx = 411.58 x 10E3 mmE4
- lyy = 2228.48 x 10E3 mmE4
- 2x Ø5mm screw flutes



77 47mm

MONUMENT

WOODLAND G L 2 0 5 A

WHITE GA078A

WESTERN RED CEDAR





#### BATTEN EXTRUSIONS



#### 15mm x 9mm clip

Order Code: XBAT-6100-FIX

#### MATES WITH 65x17mm BATTEN ONLY



\*For affixing clip to concrete, consider tapper+ fastener (1-1/4" x 3/16") or equivalent syle of concrete fastening screw. It is important that head of screw does not protrude past clip edge. If it protrudes past, it will interfere with front of batten snapping on

BLACK GN150A

MONUMENT GL229A

WOODLAND GREY

WHITE GA078A

#### TECH SPECS

- PP 100 / AP 77
- Alloy 6063-T6
- lxx = 1.03 x 10E3 mmE4
- lyy = 0.33 x 10E3 mmE4
- 1x Ø3.05mm screw flute



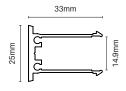




#### 30mm x 25mm clip

Order Code: XBAT-6100-CLIP

MATES WITH ALL BATTENS EXCEPT 65x17mm BATTEN



MONUMENT GL229A

WOODLAND GREY

WHITE GA078A

#### TECH SPECS

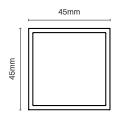
- PP 120 / AP 190
- Alloy 6060-T5
- lxx = 8.25 x 10E3 mmE4
- lyy = 16.67 x 10E3 mmE4
- 2x Ø3.05mm screw flutes







Use as horizontal rails for batten installations Shrouds also available for post mounting

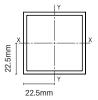


MONUMENT

WOODLAND GREY G L 2 O 5 A

#### TECH SPECS

- PP 180 / AP 180
- Alloy 6060-T5
- lxx = 128.37 x 10E3 mmE4
- lyy = 128.37 x 10E3 mmE4
- 2.5mm wall thickness



WHITE GA078A

WESTERN RED CEDAR





#### BATTEN TOP CAPS & END PLATES

Top caps and end plates are available to enable a truly seamless batten finish. Made from aluminium die cast alloy 383, the caps/end plates have excellent corrosion resistance, are light weight and have dimensional stability.

Available in colours to match stocked battens or mill finish which may be powder coated to suit. For Western Red Cedar imaged aluminium battens, caps/end plates are available in manor red powder coat.

**Top caps** are 3mm thick and have specially formed lugs which press tightly into batten extrusion screw flutes to ensure a secure fitting.


**Bottom plates** are 4mm thick and have countersunk screw holes strategically placed so that the plate may be screwed onto the bottom of a batten back clip. The flush finish screw fixing provides a strong base onto which a batten may rest once snapped on. The chance of a batten front slipping downwards over time is removed.

BLACK GN150A 65×17MM ONLY

MONUMENT GL229A WOODLAND GREY GL205A

WHITE GA078A MANOR RED


















#### BATTEN ACCESSORIES






#### **Aluminium** horizontal bracket Pack of 2 - includes 8x tek screws CLOSED SIDE

Order Code: XBAT-BH2

- · Aluminium die cast 383
- · Brackets fit to inner face of post or wall
- Suits 45x45mm horizontal rail
- · Must leave minimum 35mm of exposed rail past finished batten as bracket depth is 30mm



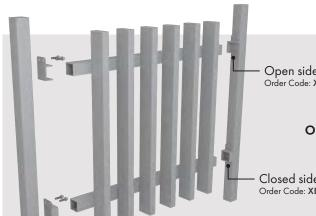


#### **Aluminium** horizontal bracket Pack of 2 - includes 8x tek screws

**OPEN SIDE** 

Order Code: XBAT-BH2O

- · Aluminium die cast 383
- · Brackets fit to inner face of post or wall
- Suits 45x45mm horizontal rail
- · 3 sided opening brackets can be pre-installed then install rail into bracket opening
- · Ideal solution when batten finishes close to end of rail side of bracket does not conflict with batten at open side



Open side brackets Order Code: XBAT-BH2O

OR

Closed side brackets Order Code: XBAT-BH2

#### HORIZONTAL BRACKET COLOURS



WHITE



MANOR RED







#### **End plate CSK screws** Pack of 10

SS304 - ST3.5x25mm

Order Code: XBAT-EP-SCREW-10PK

- · Use for screwing end plates to bottom of Xpress batten clip
- Suits both 15x19mm & 30x25mm clips
- · Hex head flush finish with countersunk end plates



#### Self drilling rail screws Pack of 100

Zinc plated - 10Gx22mm Order Code: XBAT-RAILSCREW-100PK

- · Self drilling wafer head screws
- · Ideal for screwing batten clip to horizontal rails where battens used for fencing application





#### M10 barrel fixing & rectangular washer Pack of 10

SS304 - Suits M10 thread

Order Code: XBAT-FIXNUT-10PK

- 20mm L x Ø13mm outer hex drive nut with 30mm x 13mm rectangular washer
- · Specially designed to fit inside 30x25mm clip for concrete fixing with threaded rod or timber fixing lag screw
- Cannot be used with 15x9mm clip (for 65x17mm battens)

# The fencing possibilities are endless

#### THE STANDARD

The original. The timeless. The standard.

Affix one size batten to the front face of your rails to achieve this look.

#### BACK TO BACK

Add another dimension to your battens.

Affix battens in a staggered pattern to both sides of your rails to achieve this look.

#### THE SWITCH UP


Give your battens some personality.

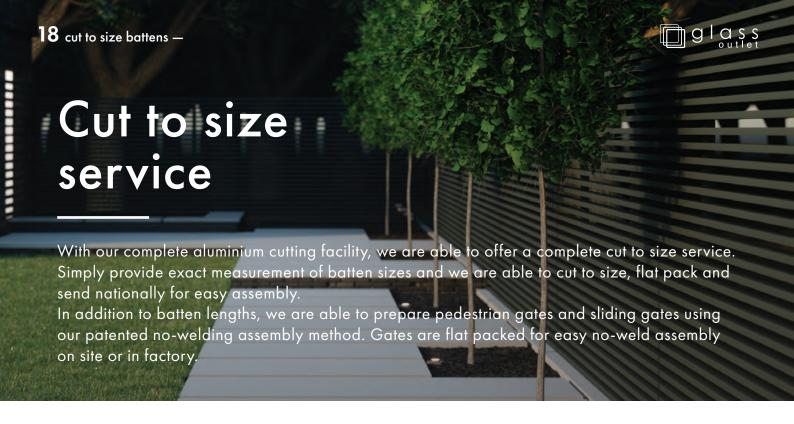
Affix multiple size battens in a random order to the front face of your rails to achieve this look.

#### STEP IT UP -

Level up your batten style.

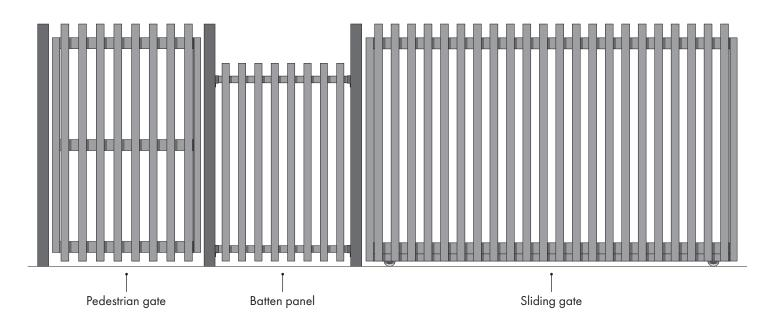
Stagger your batten heights and affix to the front face of your rails to achieve this look.





### PEDESTRIAN GATES, PANELS & SLIDING GATES AVAILABLE NOW

Simply provide us your measurements - no wastage!
\*Free delivery to metro capitals!



#### **INSTANT PRICING**

Access instant pricing on finished panels and gates with our easy to use Excel order form. Simply enter desired batten type, finish and sizes. Importantly, off cut/wastage costs are overcome as exact quantities and sizes are shipped.

No more worries about unforeseen labour costs - we do it all for you!

FREE DELIVERY TO METRO CAPITALS\*

\*Contact us for terms & conditions

Cut to Size - XPRESS Bat  XPRESS Battens - Panels  Gutto Size & File Packed			Select Batten Size			Select Colour							_
passinin Type	15	tues wide (col)	Gap or Batter at ends of Fanel	Bayantel Gap Indexent Ballans	Actual Cap between Buttons	Actual Gap between Clips	Actual Distance treat Edge or Real to City	Actual Distance from Starting Pages to Cop	Giy of Panels the same size	Qty of Batteris per Panel	Lineal Meters of Barten	Lineal Meters of Horizontal Real	Total Amount
sing house (ga			Seed.								-		
Sales marijatin Tigili Sales marijatin Tigili Sales marijatin Tigili Sales marijatin Tigili Sales marijatin Tigili	-	_	Served.	-			_						
Sanc Holder Ton Sanc Holder Ton	-		Sent	-			-	_					
DataCerophys Fige	-	_		-			-	_	-			_	
Seed regarded 1 gal Seed regarded 7 gar	-	_	Sinut	-			_	_		_		_	_
Send ministra Tigal	_		Select	-		_		-					
Seed regarded Tigo	-	_	Select	-		-					1		
Secretarios fas	_	_	Seed	_									
Sent makes Lay	-		Select										
Called Assistance View	-		Select										
Start Straighten Law	-		Detect										-
Salari annichima Sono	_		3660										
	-		Street			1.53							
one named by	-		Sever	-					-				-
Telecomono has	1		Seeg					-	_	-			
	-		Jees					-	-				
AND DESCRIPTION OF THE PARTY OF	September 19 Carlo Car	- inpose in	Hell			_							
White and her man	Charles of the san	Grant Line	-					Totals					_
-	the result										_		1 .
													-



## Custom colours

Custom powder coating and timber imaging is available for project order lengths. The cut to size service is not available for custom colours.

Contact us for pricing and minimum order quantities.

#### **POWDER COAT** COLOURS

Powder coating supplied by Interpon and Dulux are available in an extensive range of colours, gloss levels, textures and metallic shades for complete colour freedom. They contain no organic solvents or heavy metal pigments.



#### TIMBER IMAGE FINISHES

Select from a huge range of premium textured timber image finishes with base coating and imaging process undertaken in Australia. Enjoy the benefits of a durable timber look aluminium without the ongoing maintenance issues of genuine timber.



- Aspen
   Beachwood
- 3. Ash 4. White ash
- 5. Driftwood
- 7. Grey merbau
- 8. Iroko 10. Maple
- 12. Light oak 13. Atlantic cedar 9. Tassie oak

  - 14. Australian cedar 15. Red gum
- 16. Blackbutt
- 17. Jarrah
- 18. Sydney blue gum
  19. Rose mahogany
- **20.** Koa

25. Royal oak

- 21. Tiger wood
  22. Western red cedar
- 23. Bush cherry 24. Iron bark
- 27. Hickory 28. Spotted gum
  29. Eastern mahogany 30. Merbau
- 31. Kwila 32. English chestnut 33. Savannah oak 34. Teak brown

35. Wenge

- 36. Black walnut 37. Charcoal ash 38. Black ash





Errors and omissions excepted. Measurements and drawings are provided as a guide only and should not be relied upon solely for installation purposes.

Product codes, products and prices may change at Glass Outlet's discretion as systems are constantly reviewed and updated. Please contact Glass Outlet if you require clarification of product codes, pricing or product stocking.

Due to each installation situation being different, it is the installer's responsibility to seek engineering compliance and/or certification should it be required as part of a project, regulatory or statutory requirement.

Colours are indicative and should be used as a guide only. All products should adhere to a suitable care and maintenance schedule.

<sup>©</sup>Copyright 2019. This catalogue is the copyright of Glass Outlet and cannot be reproduced, copied or replicated without the prior written consent of Glass Outlet. Such consent applies to images as well as text.

Glass Outlet Xpress Batten Systems Catalogue Version 1



🔀 salesbris@glassoutlet.com.au

O Building 9, 153 St Vincents Rd Virginia, QLD 4014

GOLD COAST

**© 07 5594 0343** 

07 5594 0157

🔀 salesgc@glassoutlet.com.au

1/139 Studley Crt Derrimut, VIC 3026

MELBOURNE SOUTH EAST

**© 03 9706 9886** 

**自 03 9706 7514** 

🔀 salesdan@glassoutlet.com.au

66 Logis Blvd Dandenong South, VIC 3175 ⊠ salesadl@glassoutlet.com.c

O 490 Churchill Rd Kilburn, SA 5084

**New South Wales** 

NEWCASTLE

**© 02 4069 0833** 

**2** 02 4006 3040

salesnc@glassoutlet.com.au

24 Nelson Rd Cardiff, NSW 2285